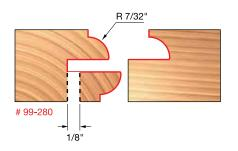
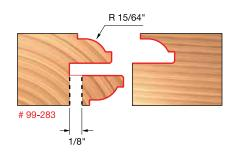
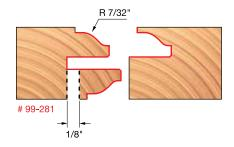
Recoverable Bead Glass Door Bit Set Reference

Freud Router Bits: 99-280, 99-281, 99-283







Steps To Perfect Glass Cabinet Doors

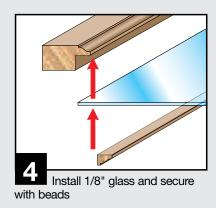


rails using the Freud Recoverable Bead Glass Door Bit Set



kerf saw blade (10" Freud LM72 or LM74 Series recommended)







closed