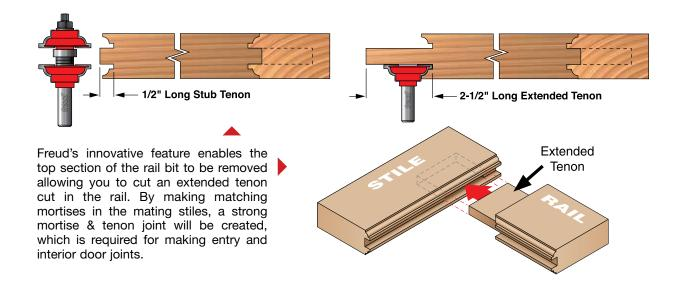
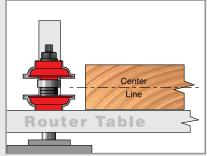


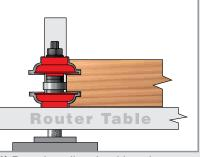
## Freud Router Bit: 99-257, 99-258, 99-259, 99-277



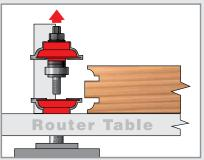
## Steps To Create Rail & Stile Joints With Extended Tenons:



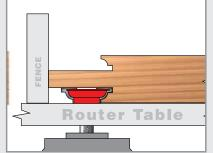
**1)** Install the rail bit and vertically center the bit with the stock.



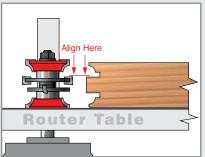
2) Rout the rail ends with stub tenons.



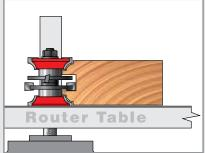
**3**) While leaving the rail bit in place, remove the top section of the router bit.



**4)** With the assistance of the fence, make several passes to create the extended tenon.



**5)** Install the stile cutter bit and align the top of the groove cutter to the top of the tongue of rail cut.



6) Using multiple passes, the stile cuts can now be made.